

# 48-Port 10/100/1000T 802.3at PoE + 4-Port 100/1000BASE-X SFP Managed Switch



# Cost-effective, High-density PoE Solution Perfect Managed PoE+ Switch with Advanced L2/L4 Switching and Security

PLANET GS-4210-48P4S is a cost-optimized, high-density PoE+ Managed Gigabit Ethernet Switch featuring PLANET **intelligent PoE** functions to improve the availability of critical business applications. It provides IPv6/IPv4 dual stack management and built-in L2/L4 Gigabit switching engine along with **48 10/100/1000BASE-T** ports featuring **36-watt 802.3at PoE+** and **4 additional Gigabit SFP** slots. With a total power budget of up to **440 watts** for different kinds of PoE applications, it provides a quick, safe and cost-effective Power over Ethernet network solution for small businesses and enterprises.



#### Premium VoIP Networks for Medium- to Large-scale Deployments

The GS-4210-48P4S has 48 IEEE 802.3at PoE+ ports, 104Gbps switch fabric and advanced QoS functionality for deploying medium- to large-scale VoIP or wireless networks at a low total cost. One GS-4210-48P4S can power up 48 PoE VoIP phones and delivers HD (high-definition) voice to VoIP network with high priority, resulting in higher quality voice and clearer communication. From now on, customers only need fewer units of the GS-421048P4S than before to achieve the goal of cost-effectiveness, thereby saving setup time and human resource.

#### Built-in Unique PoE Functions for Powered Devices Management

As it is the managed PoE switch for VoIP, wireless and surveillance networks, the GS-4210-48P4S features the following special PoE management functions:

- PoE schedule
- PD alive check
- Scheduled power recycling
- PoE usage monitoring

#### **Physical Port**

- 48 10/100/1000BASE-T Gigabit RJ45 copper ports with 48port IEEE 802.3at/af PoE injector
- 4 100/1000BASE-X mini-GBIC/SFP slots

#### Power over Ethernet

- Complies with IEEE 802.3at Power over Ethernet Plus, end-span PSE
- Backward compatible with IEEE 802.3af Power over Ethernet
- Up to 48 ports of IEEE 802.3af/802.3at devices powered
- · Supports PoE power up to 36 watts for each PoE port
- · Auto detects powered device (PD)
- Circuit protection prevents power interference between ports
- · Remote power feeding up to 100 meters
- · PoE management
  - Total PoE power budget control
  - Per port PoE function enable/disable
  - PoE port power feeding priority
  - Per PoE port power limitation
  - PD classification detection
  - PD alive-check
  - PoE schedule

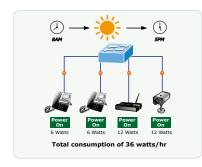
#### Layer 2 Features

- Prevents packet loss with back pressure (half-duplex) and IEEE 802.3x pause frame flow control (full-duplex)
- High performance Store and Forward architecture,
   broadcast storm control, runt/CRC filtering that eliminates
   erroneous packets to optimize the network bandwidth
- Supports VLAN
  - IEEE 802.1Q tagged VLAN
  - Provider Bridging (VLAN Q-in-Q) support (IEEE 802.1ad)
  - Protocol VLAN
  - Voice VLAN
  - Private VLAN
  - Management VLAN
  - GVRP



#### PoE Schedule for Energy Saving

Under the trend of energy saving worldwide and contributing to environmental protection, the GS-4210-48P4S can effectively control the power supply besides its capability of giving high watts power. The "PoE schedule" function helps you to enable or disable PoE power feeding for each PoE port during specified time intervals and it is a powerful function to help SMBs or enterprises save power and money. It also increases security by powering off PDs that should not be in use during non-business hours.

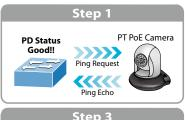




- 1000BASE-T UTP with PoE

#### Intelligent Powered Device Alive-Check

The GS-4210-48P4S can be configured to monitor connected PD (Powered Device) status in real time via ping action. Once the PD stops working and responding, the GS-4210-48P4S will resume the PoE port power and bring the PD back to work. It will greatly enhance the network reliability through the PoE port resetting the PD's power source and reducing administrator management burden.



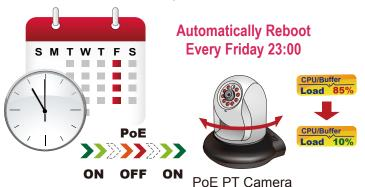






#### Scheduled Power Recycling

The GS-4210-48P4S allows each of the connected PoE IP cameras or PoE wireless access points to reboot at a specific time each week. Therefore, it will reduce the chance of IP camera or AP crash resulting from buffer overflow.



- · Supports Spanning Tree Protocol
  - STP (Spanning Tree Protocol)
  - RSTP (Rapid Spanning Tree Protocol)
  - MSTP (Multiple Spanning Tree Protocol)
  - STP BPDU Guard, BPDU filtering and BPDU forwarding
- · Supports Link Aggregation
  - IEEE 802.3ad Link Aggregation Control Protocol (LACP)
  - Cisco ether-channel (static trunk)
- Provides port mirror (many-to-1)
- · Loop protection to avoid broadcast loops

#### Quality of Service

- · Ingress and egress rate limit per port bandwidth control
- · Storm control support
  - Broadcast/Unknown unicast/Unknown multicast
- Traffic classification
  - IEEE 802.1p CoS
  - TOS/DSCP/IP precedence of IPv4/IPv6 packets
- Strict priority and Weighted Round Robin (WRR) CoS policies

#### Multicast

- Supports IPv4 IGMP snooping v2, v3
- Supports IPv6 MLD snooping v1, v2
- · IGMP querier mode support
- · IGMP snooping port filtering
- · MLD snooping port filtering

#### Security

- Authentication
  - IEEE 802.1X port-based network access authentication
  - Built-in RADIUS client to co-operate with the RADIUS servers
  - RADIUS/TACACS+ login user access authentication
- · Access control list
  - IPv4/IPv6 IP-based ACL
  - MAC-based ACL
- · MAC security
  - Static MAC
  - MAC filtering
- · Port security for source MAC address entries filtering
- DHCP snooping to filter untrusted DHCP messages
- Dynamic ARP Inspection discards ARP packets with invalid MAC address to IP address binding



#### Environment-friendly, Smart Fan Design for Silent Operation

The GS-4210-48P4S features a low noise design and an effective ventilation system. It supports the smart fan technology that automatically controls the speed of the built-in fan to reduce noise and maintain the temperature of the PoE switch for optimal power output capability. The GS-4210-48P4S is able to operate reliably, stably and quietly in any environment without affecting its performance.

#### IPv6/IPv4 Dual Stack Management

Supporting both IPv6 and IPv4 protocols, the GS-4210-48P4S helps the SMBs to step in the IPv6 era with the lowest investment as its network facilities need not be replaced or overhauled if the IPv6 network is set up.

#### Robust Layer 2 Features

The GS-4210-48P4S can be programmed for advanced switch management functions such as dynamic port link aggregation, 802.1Q VLAN and Q-in-Q VLAN, Multiple Spanning Tree protocol (MSTP), loop and BPDU guard, IGMP snooping, and MLD snooping. Via the link aggregation, the GS-4210-48P4S allows the operation of a high-speed trunk to combine with multiple ports, and supports fail-over as well. Also, the Link Layer Discovery Protocol (LLDP) is the Layer 2 protocol included to help discover basic information about neighboring devices on the local broadcast domain.



#### Efficient Traffic Control

The GS-4210-48P4S is loaded with robust QoS features and powerful traffic management to enhance services to business-class data, voice, and video solutions. The functionality includes broadcast/multicast **storm control**, per port **bandwidth control**, IP DSCP QoS priority and remarking. It guarantees the best performance for VoIP and video stream transmission, and empowers the enterprises to take full advantage of the limited network resources.

#### Powerful Security

PLANET GS-4210-48P4S offers comprehensive **IPv4/IPv6** Layer 2 to Layer 4 **Access Control List (ACL)** for enforcing security to the edge. It can be used to restrict network access by denying packets based on source and destination IP address, TCP/UDP ports or defined typical network applications. Its protection mechanism also comprises **802.1X port-based** user and device authentication, which can be deployed with RADIUS to ensure the port level security and block illegal users. With the **protected port** function, communication between edge ports can be prevented to guarantee user privacy. Furthermore, **port security** function allows to limit the number of network devices on a given port.

#### Advanced Network Security

The GS-4210-48P4S also provides **DHCP snooping**, **IP source guard** and **dynamic ARP inspection** functions to prevent IP snooping from attack and discard ARP packets with invalid MAC address. The network administrators can now construct highly-secure corporate networks with considerably less time and effort than before.

- · IP source guard prevents IP spoofing attacks
- · DoS attack prevention
- SSH/SSL

#### Management

- · IPv4 and IPv6 dual stack management
- · Switch management interface
  - Web switch management
  - Telnet command line interface
  - SNMP v1, v2c and v3
  - SSH and SSL secure access
- · User privilege levels control
- Built-in Trivial File Transfer Protocol (TFTP) client
- · BOOTP and DHCP for IP address assignment
- · System maintenance
  - Firmware upload/download via HTTP/TFTP
  - Configuration upload/download through web interface
  - Dual images
  - Hardware reset button for system reboot or reset to factory default
- · SNTP Network Time Protocol
- · Cable diagnostics
- Link Layer Discovery Protocol (LLDP) and LLDP-MED
- SNMP trap for interface link up and link down notification
- · Event message logging to remote Syslog server
- · Four RMON groups (history, statistics, alarms and events)
- · PLANET smart discovery utility
- · Smart fan with speed control



#### Friendly and Secure Management

For efficient management, the GS-4210-48P4S is equipped with web, Telnet and SNMP management interfaces. With the built-in web-based management interface, the GS-4210-48P4S offers an easy-to-use, platform-independent management and configuration facility. By supporting the standard SNMP, the switch can be managed via any standard management software. For text-based management, the switch can be accessed via Telnet. Moreover, the GS-4210-48P4S offers secure remote management by supporting SSH, SSL and SNMP v3 connections which encrypt the packet content at each session.

#### Flexibility and Long-distance Extension Solution

The four mini-GBIC slots built in the GS-4210-48P4S support SFP auto-detection and dual speed as it features **100BASE-FX** and **1000BASE-SX/LX SFP** (Small Form-factor Pluggable) fiber transceivers to uplink to backbone switch and monitoring center in long distance. The distance can be extended from 550 meters to 2 kilometers (multi-mode fiber) and up to 10/20/30/40/50/70/120 kilometers (single-mode fiber or WDM fiber). They are well suited for applications within the enterprise data centers and distributions.

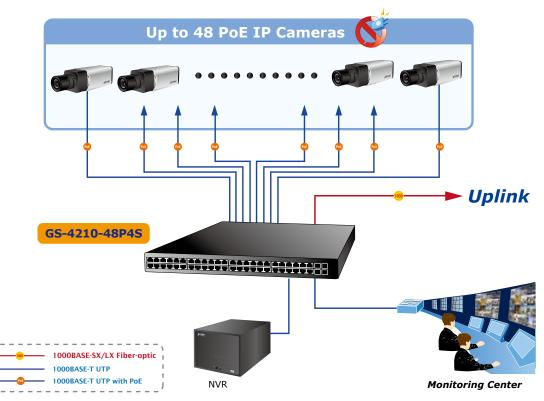
#### Intelligent SFP Diagnosis Mechanism

The GS-4210-48P4S supports **SFP-DDM (Digital Diagnostic Monitor)** function that can easily monitor real-time parameters of the SFP for network administrator, such as optical output power, optical input power, temperature, laser bias current and transceiver supply voltage.

## **Applications**

#### High Density of IP Surveillance Network

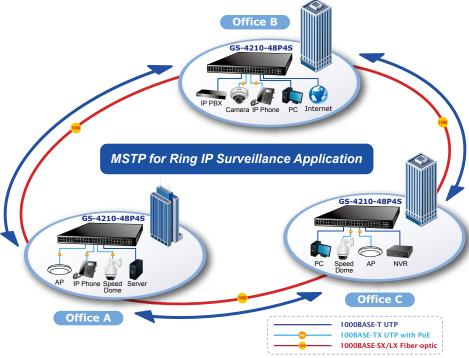
Providing up to 48 PoE+, in-line power interfaces and 4 100/1000BASE-X SFP interfaces, the GS-4210-48P4S can easily build an IP camera system where power can be centrally controlled. The GS-4210-48P4S can work with 8/16/32-channel NVR and surveillance software to perform comprehensive security monitoring. For instance, one GS-4210-48P4S can be combined with one 32-channel NVR and one 8-channel NVR, which feature real-time video and audio, live viewing, and playback. Each of its PoE ports can be linked with a PoE IP camera in order for the administrators to centrally and efficiently manage the surveillance system in one site. Moreover, its 4 100/1000BASE-X SFP interfaces also provide flexible fiber connection for uplink to public server groups.





#### Multiple Spanning Tree Protocol Provided for Reliability

The GS-4210-48P4S features strong, rapid self-recovery capability to prevent interruptions and external intrusions. It incorporates Multiple Spanning Tree Protocol (802.1s MSTP) into customer's automation network to enhance system reliability and uptime. Applying the IEEE 802.3at Power over Ethernet standard, the GS-4210-48P4S can directly connect with any IEEE 802.3at end-nodes like PTZ (Pan, Tilt & Zoom) network cameras and speed dome cameras. The GS-4210-48P4S can easily help enterprises build a network infrastructure of wireless AP, IP camera and VoIP systems where power can be centrally-controlled.



## **Specifications**

Hardware Specifications							
Copper Ports         48 x 10/100/1000BASE-T R,J45 auto-MDI/MDI-X port           SFP/mini-GBIC Slots         4 x 100/1000BASE-X SFP interface Supports 100/1000Mbps dual mode and DDM           PoE Injector Port         48 ports with 802.3at/af PoE injector function with port-1 to port-48           Switch Architecture         Store-and-Forward           Switch Fabric         104Gbps, non-blocking           Switch Throughput@64Bytes         77.38Mpps           Address Table         16K entries           Shared Data Buffer         12 megabits           Flow Control         1EEE 802.3x pause frame for full-duplex           Back pressure for half-duplex           Jumbo Frame         10K bytes           Reset Button         5 sec: System reboot           > 5 sec: System reboot         5 sec: System (Green)           SyS (system) (Green)         SyS (system) (Green)           SYS (System) (Green)         10/10/01/1000Mbps, LNK/ACT (Green)           POE-in-Use (Orange)         100/1000Mbps, LNK/ACT (Green)           1000Mbps, LNK/ACT (Green)         1000Mbps, LNK/ACT (Green)           1000Mbps, LNK/ACT (Green)	Product	GS-4210-48P4S					
SFP/mini-GBIC Slots         4 x 100/1000BASE-X SFP interface Supports 100/1000Mbps dual mode and DDM           PoE Injector Port         48 ports with 802.34vlar PoE injector function with port-1 to port-48           Switch Architecture         Store-and-Forward           Switch Fabric         104Gbps, non-blocking           Switch Throughput@64Bytes         77.38Mpps           Address Table         16K entries           Shared Data Buffer         12 megabits           Flow Control         IEEE 802.3x pause frame for full-duplex           Back pressure for half-duplex           Jumbo Frame         10K bytes           Reset Button         < 5 sec: System reboot	Hardware Specifications						
SFP/mini-GBIC Slots         Supports 100/1000Mbps dual mode and DDM           PoE Injector Port         48 ports with 802.3at/af PoE injector function with port-1 to port-48           Switch Architecture         Store-and-Forward           Switch Fabric         104Gbps, non-blocking           Switch Throughput@64Bytes         77.38Mpps           Address Table         16K entries           Shared Data Buffer         12 megabits           Flow Control         IEEE 802.3x pause frame for full-duplex           Jumbo Frame         10K bytes           Reset Button         < 5 sec: System reboot	Copper Ports	8 x 10/100/1000BASE-T RJ45 auto-MDI/MDI-X port					
Switch Architecture         Store-and-Forward           Switch Fabric         104Gbps, non-blocking           Switch Throughput@64Bytes         77.38Mpps           Address Table         16K entries           Shared Data Buffer         12 megabits           Flow Control         IEEE 802.3x pause frame for full-duplex           Back pressure for half-duplex           Jumbo Frame         10K bytes           Reset Button         < 5 sec: System reboot	SFP/mini-GBIC Slots	11. 100 100 100 100 100 100 100 100 100					
Switch Fabric         104Gbps, non-blocking           Switch Throughput@64Bytes         77.38Mpps           Address Table         16K entries           Shared Data Buffer         12 megabits           Flow Control         IEEE 802.3x pause frame for full-duplex           Back pressure for half-duplex           Jumbo Frame         10K bytes           Reset Button         < 5 sec: System reboot	PoE Injector Port	48 ports with 802.3at/af PoE injector function with port-1 to port-48					
Switch Throughput@64Bytes         77.38Mpps           Address Table         16K entries           Shared Data Buffer         12 megabits           Flow Control         IEEE 802.3x pause frame for full-duplex           Back pressure for half-duplex           Jumbo Frame         10K bytes           Reset Button         < 5 sec: System reboot	Switch Architecture	Store-and-Forward					
Address Table         16K entries           Shared Data Buffer         12 megabits           Flow Control         IEEE 802.3x pause frame for full-duplex           Back pressure for half-duplex           Jumbo Frame         10K bytes           Reset Button         < 5 sec: System reboot	Switch Fabric	104Gbps, non-blocking					
Shared Data Buffer         12 megabits           Flow Control         IEEE 802.3x pause frame for full-duplex           Back pressure for half-duplex           Jumbo Frame         10K bytes           Reset Button         < 5 sec: System reboot	Switch Throughput@64Bytes	77.38Mpps					
Flow Control    EEE 802.3x pause frame for full-duplex Back pressure for half-duplex Back pressu	Address Table	16K entries					
Flow Control  Back pressure for half-duplex  Jumbo Frame  10K bytes <pre></pre>	Shared Data Buffer	12 megabits					
Company	Flow Control						
System:   PWR (Power) (Green)   SYS (System) (Green)   10/100/1000T RJ45 Interfaces (Port 1 to Port 48):   10/100/1000Mbps, LNK/ACT (Green)   100/1000Mbps, LNK/ACT (Green)   100/1000Mbps SFP Interfaces (Port 49 to Port 52):   1000Mbps, LNK/ACT (Green)   100Mbps,	Jumbo Frame	10K bytes					
PWR (Power) (Green)         SYS (System) (Green)         10/100/1000T RJ45 Interfaces (Port 1 to Port 48):         10/100/1000Mbps, LNK/ACT (Green)         PoE-in-Use (Orange)         100/1000Mbps SFP Interfaces (Port 49 to Port 52):         1000Mbps, LNK/ACT (Green)         100Mbps, LNK/ACT (Orange)    Power Requirements         100~240V AC, 50/60Hz, auto-sensing         Dimensions (W x D x H)       440 x 300 x 44.5 mm, 1U height         ESD Protection       6KV DC	Reset Button	· · · · · · · · · · · · · · · · · · ·					
Dimensions (W x D x H)  440 x 300 x 44.5 mm, 1U height  ESD Protection  6KV DC	LED	PWR (Power) (Green) SYS (System) (Green) 10/100/1000T RJ45 Interfaces (Port 1 to Port 48): 10/100/1000Mbps, LNK/ACT (Green) PoE-in-Use (Orange) 100/1000Mbps SFP Interfaces (Port 49 to Port 52): 1000Mbps, LNK/ACT (Green)					
ESD Protection 6KV DC	Power Requirements	100~240V AC, 50/60Hz, auto-sensing					
	Dimensions (W x D x H)	440 x 300 x 44.5 mm, 1U height					
Enclosure Metal	ESD Protection	6KV DC					
	Enclosure	Metal					



Weight	5476g
Power Consumption	481 watts (max.)/1641 BTU
Fan	3 x smart fan
Power over Ethernet	
PoE Standard	IEEE 802.3af/802.3at PoE+ PSE
PoE Power Supply Type	End-span
PoE Power Output	Per port 52V DC, 36 watts (max.)
Power Pin Assignment	1/2(+), 3/6(-)
PoE Power Budget	440 watts (max.) @ 25 degrees C 380 watts (max.) @ 50 degrees C
PoE Ability PD @ 9 watts	48 units
PoE Ability PD @ 15 watts	29 units
PoE Ability PD @ 30 watts	14 units
Layer 2 Functions	
Basic Management Interfaces	TX/RX/both Many-to-1 monitor
VLAN	802.1Q tagged-based VLAN Up to 256 VLAN groups, out of 4094 VLAN IDs 802.1ad Q-in-Q tunneling Voice VLAN Protocol VLAN Private VLAN (Protected port) GVRP
Link Aggregation	IEEE 802.3ad LACP and static trunk Supports 8 groups with 8 ports per trunk
Spanning Tree Protocol	STP, IEEE 802.1b Spanning Tree Protocol RSTP, IEEE 802.1w Rapid Spanning Tree Protocol MSTP, IEEE 802.1s Multiple Spanning Tree Protocol
IGMP Snooping	IGMP (v2/v3) snooping IGMP querier Up to 256 multicast groups
MLD Snooping	MLD (v1/v2) snooping, up to 256 multicast groups
Access Control List	IPv4/IPv6 IP-based ACL/MAC-based ACL
	8 mapping ID to 8 level priority queues - Port number
QoS	- 802.1p priority - 802.1Q VLAN tag - DSCP field in IP packet Traffic classification based, strict priority and WRR
QoS	- 802.1p priority - 802.1Q VLAN tag - DSCP field in IP packet
	- 802.1p priority - 802.1Q VLAN tag - DSCP field in IP packet Traffic classification based, strict priority and WRR  IEEE 802.1X port-based authentication Built-in RADIUS client to co-operate with RADIUS server RADIUS/TACACS+ user access authentication IP-MAC port binding MAC filtering Static MAC address DHCP Snooping and DHCP Option82 STP BPDU guard, BPDU filtering and BPDU forwarding DoS attack prevention ARP inspection
Security	- 802.1p priority - 802.1Q VLAN tag - DSCP field in IP packet Traffic classification based, strict priority and WRR  IEEE 802.1X port-based authentication Built-in RADIUS client to co-operate with RADIUS server RADIUS/TACACS+ user access authentication IP-MAC port binding MAC filtering Static MAC address DHCP Snooping and DHCP Option82 STP BPDU guard, BPDU filtering and BPDU forwarding DoS attack prevention ARP inspection
Security  Management Functions	- 802.1p priority - 802.1Q VLAN tag - DSCP field in IP packet Traffic classification based, strict priority and WRR  IEEE 802.1X port-based authentication Built-in RADIUS client to co-operate with RADIUS server RADIUS/TACACS+ user access authentication IP-MAC port binding MAC filtering Static MAC address DHCP Snooping and DHCP Option82 STP BPDU guard, BPDU filtering and BPDU forwarding DoS attack prevention ARP inspection IP source guard  Web browser/Telnet/SNMP v1, v2c Firmware upgrade by HTTP/TFTP Protocol through Ethernet network Remote/Local Syslog System log LLDP protocol
Security  Management Functions  Basic Management Interfaces	- 802.1p priority - 802.1Q VLAN tag - DSCP field in IP packet Traffic classification based, strict priority and WRR  IEEE 802.1X port-based authentication Built-in RADIUS client to co-operate with RADIUS server RADIUS/TACACS+ user access authentication IP-MAC port binding MAC filtering Static MAC address DHCP Snooping and DHCP Option82 STP BPDU guard, BPDU filtering and BPDU forwarding DoS attack prevention ARP inspection IP source guard  Web browser/Telnet/SNMP v1, v2c Firmware upgrade by HTTP/TFTP Protocol through Ethernet network Remote/Local Syslog System log LLDP protocol SNTP



Standards Conformance						
Regulatory Compliance	FCC Part 15 Class A, CE, LVD					
Regulatory Compliance  Standards Compliance	FCC Part 15 Class A, CE, LVD  IEEE 802.3 10BASE-T IEEE 802.3u 100BASE-TX/100BASE-FX IEEE 802.3z Gigabit SX/LX IEEE 802.3ab Gigabit 1000T IEEE 802.3at flow control and back pressure IEEE 802.3ad port trunk with LACP IEEE 802.1D Spanning Tree Protocol IEEE 802.1w Rapid Spanning Tree Protocol IEEE 802.1s Multiple Spanning Tree Protocol IEEE 802.1p Class of Service IEEE 802.1Q VLAN tagging IEEE 802.1a Port Authentication Network Control IEEE 802.1ab LLDP IEEE 802.3af Power over Ethernet IEEE 802.3at Power over Ethernet Plus RFC 768 UDP RFC 793 TFTP RFC 791 IP					
	RFC 792 ICMP RFC 2068 HTTP RFC 1112 IGMP v1 RFC 2236 IGMP v2 RFC 3376 IGMP v3 RFC 2710 MLD v1 RFC 3810 MLD v2					
Environment						
Operating	Temperature: $0 \sim 50$ degrees C Relative Humidity: $5 \sim 95\%$ (non-condensing)					
Storage	Temperature: $-20 \sim 70$ degrees C Relative Humidity: $5 \sim 95\%$ (non-condensing)					

## **Ordering Information**

GS-4210-48P4S 48-Port 10/100/1000T 802.3at PoE + 4-Port 100/1000BASE-X SFP Managed Switch

## **Related Products**

GS-4210-8P2S	8-Port 10/100/1000T 802.3at PoE + 2-Port 100/1000X SFP Managed Switch
GS-4210-8P2T2S	8-Port 10/100/1000T 802.3at PoE + 2-Port 10/100/1000T + 2-Port 100/1000X SFP Managed Switch
GS-4210-24P4C	24-Port 10/100/1000Mbps 802.3at PoE + 4-Port Gigabit TP/SFP Combo Managed Switch (220W)
GS-4210-24PL4C	24-Port 10/100/1000Mbps 802.3at PoE + 4-Port Gigabit TP/SFP Combo Managed Switch (440W)
GS-4210-48T4S	48-Port 10/100/1000BASE-T + 4-Port 100/1000BASE-X SFP Gigabit Managed Switch
GSD-1020S	8-Port 10/100/1000T + 2-Port 100/1000X SFP Managed Desktop Switch
GSD-1002M	8-Port 10/100/1000T + 2-Port 100/1000X SFP Managed Desktop Switch
POE-162S	IEEE 802.3at Gigabit High Power over Ethernet Splitter
POE-E201	IEEE 802.3at Power over Gigabit Ethernet Extender



## **Available Modules**

Fast Ethernet Transceiver (100BASE-X SFP)

Model	Speed (Mbps)	Connector Interface	Fiber Mode	Distance	Wavelength (nm)	Operating Temp.
MFB-FX	100	LC	Multi-Mode	2km	1310nm	0 ~ 60 degrees C
MFB-F20	100	LC	Single Mode	20km	1310nm	0 ~ 60 degrees C
MFB-F40	100	LC	Single Mode	40km	1310nm	0 ~ 60 degrees C
MFB-F60	100	LC	Single Mode	60km	1310nm	0 ~ 60 degrees C
MFB-F120	100	LC	Single Mode	120km	1550nm	0 ~ 60 degrees C
MFB-TFX	100	LC	Multi-Mode	2km	1310nm	-40 ~ 75 degrees C
MFB-TF20	100	LC	Single Mode	20km	1550nm	-40 ~ 75 degrees C

Gigabit Ethernet Transceiver (1000BASE-BX, Single Fiber Bi-Directional SFP)

Model	Speed (Mbps)	Connector Interface	Fiber Mode	Distance	Wavelength (TX)	Wavelength (RX)	Operating Temp.			
MFB-FA20	MFB-FA20 MFB-FB20 100	WDM (LC)	Single Mode 20km	001	1310nm	1550nm	0 00 4			
MFB-FB20				1550nm	1310nm	0 ~ 60 degrees C				
MFB-TFA20	100	WDM (LC)	Single Mode 20km	201	1310nm	1550nm	40. 75 damage 0			
MFB-TFB20	100	WDW (LC) Single		1550nm	1310nm	-40~75 degrees C				
MFB-TFA40	100 WDM (LC) Single Mode	100 WDM (LC) Single Made 40km	100 MDM (LC) Single	WDM (LC) Single Mode	100 MDM (LC) Single	Cingle Mede	40km	1310nm	1550nm	-40~75 degrees C
MFB-TFB40	WDM (LC)	WDM (LC) Single Mode	40KIII	1550nm	1310nm	-40-73 degrees C				

Gigabit Ethernet Transceiver (1000BASE-X SFP)

Model	Speed (Mbps)	Connector Interface	Fiber Mode	Distance	Wavelength (nm)	Operating Temp.
MGB-GT	1000	Copper		100m		0 ~ 60 degrees C
MGB-SX	1000	LC	Multi Mode	550m	850nm	0 ~ 60 degrees C
MGB-SX2	1000	LC	Multi Mode	2km	1310nm	0 ~ 60 degrees C
MGB-LX	1000	LC	Single Mode	10km	1310nm	0 ~ 60 degrees C
MGB-L30	1000	LC	Single Mode	30km	1310nm	0 ~ 60 degrees C
MGB-L50	1000	LC	Single Mode	50km	1550nm	0 ~ 60 degrees C
MGB-L70	1000	LC	Single Mode	70km	1550nm	0 ~ 60 degrees C
MGB-L120	1000	LC	Single Mode	120km	1550nm	0 ~ 60 degrees C
MGB-TSX	1000	LC	Multi Mode	550m	850nm	-40 ~ 75 degrees C
MGB-TLX	1000	LC	Single Mode	10km	1310nm	-40 ~ 75 degrees C
MGB-TL30	1000	LC	Single Mode	30km	1310nm	-40 ~ 75 degrees C
MGB-TL70	1000	LC	Single Mode	70km	1550nm	-40 ~ 75 degrees C

Gigabit Ethernet Transceiver (1000BASE-BX, Single Fiber Bi-Directional SFP)

Model	Speed (Mbps)	Connector Interface	Fiber Mode	Distance	Wavelength (TX)	Wavelength (RX)	Operating Temp.	
MGB-LA10	1000	WDM (LC)	Single Mode	10km	1310nm	1550nm	0 ~ 60 degrees C	
MGB-LB10	1000	WDIVI (LC)	Sirigle Mode	TOKITI	1550nm	1310nm	0 * 00 degrees C	
MGB-LA20	1000	WDM (LC)	Single Mode	20km	1310nm	1550nm	0 ~ 60 degrees C	
MGB-LB20	1000	WDIVI (LC)	Sirigle Mode	ZUKIII	1550nm	1310nm	0 ~ 60 degrees C	
MGB-LA40	1000	WDM (LC)	011141	1310nm	1550nm	0 ~ 60 degrees C		
MGB-LB40	1000	WDIVI (LC)	Single Mode	40km	1550nm	1310nm	0 ~ 60 degrees C	
MGB-LA60	1000	WDM (LC)	Cinalo Modo	COlem	1310nm	1550nm	0 . 60 dogrado C	
MGB-LB60	1000	WDM (LC)	Single Mode	60km	1550nm	1310nm	0 ~ 60 degrees C	
MGB-TLA10	1000	)A/DAA (I O)	Cinala Mada	10km	1310nm	1550nm	40 . 75 dogrado C	
MGB-TLB10	1000	WDM (LC)	Single Mode	TUKITI	1550nm	1310nm	-40 ~ 75 degrees C	
MGB-TLA20	1000	WDM (LC)	Cinala Mada	201	1310nm	1550nm	40 . 75 dogrado C	
MGB-TLB20			Single Mode	20km	1550nm	1310nm	-40 ~ 75 degrees C	
MGB-TLA40	1000	M/DM (LC)	O' I - M I -	40100	1310nm	1550nm	40 . 75 dogrado C	
MGB-TLB40	1000	WDM (LC)	Single Mode	40km	1550nm	1310nm	-40 ~ 75 degrees C	
MGB-TLA60	1000	M/DM (LC)	Cinalo Modo	Cincela Mada	60km	1310nm	1550nm	-40 ~ 75 degrees C
MGB-TLB60	1000	WDM (LC)	Single Mode	OUKM	1550nm	1310nm	-40 ~ 75 degrees C	

Tel: 886-2-2219-9518 Email: sales@planet.com.tw Fax: 886-2-2219-9528 www.planet.com.tw

